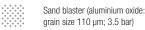



General instructions

Cementation of zirconia inlays, onlays and veneers

Required tools and materials



Universal bonder*







Light curing lamp



Tool for removal of excess cement



Glycerine gel*



Dry and oil-free compressed air ISO/DIN 7494-2:2014-03



Universal primer'

Etching gel*



Adhesive cement of the latest generation or glass ionomer



* ATTENTION! Please follow the respective instructions from the manufacturer! Differences are possible due to simplified descriptions.

1. Pre-treatment/cleaning of the zirconia inlay, onlay and veneer









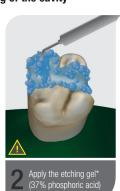




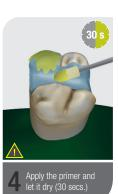
2. Pre-treatment/cleaning of the cavity

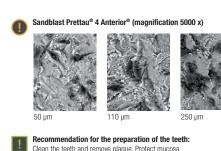


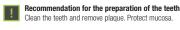












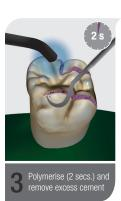


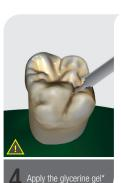
Please follow the respective instructions from the manufacturer! Differences are possible due to simplified descriptions.

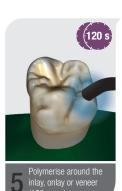
3. Inlay, onlay and veneer cementation













 $All\ information\ is\ subject\ to\ change.\ Errors\ and\ omissions\ excepted.\ Version:\ 01/03/2019$